Garfunkelux Holdco 2 S.A.

2016 Q2 Trading Update

Period Ending June 30th, 2016

August 11th, 2016

Disclaimer



By reading or reviewing the presentation that follows, you agree to be bound by the following limitations.

This presentation has been prepared by Garfunkelux Holdco 2 S.A. (the "Company") solely for informational purposes. For the purposes of this disclaimer, the presentation that follows shall mean and include the slides that follow, the oral presentation of the slides by the Company or any person on their behalf, any question-and-answer session that follows the oral presentation, hard copies of this document and any materials distributed in connection with the presentation. By attending the meeting at which the presentation is made, dialing into the teleconference during which the presentation is made or reading the presentation, you will be deemed to have agreed to all of the restrictions that apply with regard to the presentation and acknowledged that you understand the legal regulatory sanctions attached to the misuse, disclosure or improper circulation of the presentation.

The Company may have included certain non-IFRS financial measures in this presentation, including estimated remaining collections ("ERC"), Adjusted EBITDA, Portfolio Acquisitions, Net Debt and certain other financial measures and ratios. These measurements may not be comparable to those of other companies and may be calculated differently from similar measurements under the indentures governing the Company's and Senior Notes due 2023 and the Company's direct subsidiary (Garfunkelux Holdco 3 S.A.) Senior Secured Notes due 2022. Reference to these non-IFRS financial measures should be considered in addition to IFRS financial measures, but should not be considered a substitute for results that are presented in accordance with IFRS.

Certain information contained in this presentation has not been subject to any independent audit or review. A significant portion of the information contained in this document, including all market data and trend information, is based on estimates or expectations of the Company, and there can be no assurance that these estimates or expectations are or will prove to be accurate. Our internal estimates have not been verified by an external expert, and we cannot guarantee that a third party using different methods to assemble, analyse or compute market information and data would obtain or generate the same results. We have not verified the accuracy of such information, data or predictions contained in this report that were taken or derived from industry publications, public documents of our competitors or other external sources. Further, our competitors may define our and their markets differently than we do. In addition, past performance of the Company is not indicative of future performance. The future performance of the Company will depend on numerous factors which are subject to uncertainty.

Certain statements contained in this document that are not statements of historical fact, including, without limitation, any statements preceded by, followed by or including the words "targets," "believes," "expects," "aims," "intends," "may," "anticipates," "would," "could" or similar expressions or the negative thereof, constitute forward-looking statements, notwithstanding that such statements are not specifically identified. In addition, certain statements may be contained in press releases, and in oral and written statements made by or with the approval of the Company that are not statements of historical fact and constitute forward-looking statements. Examples of forward-looking statements include, but are not limited to: (i) statements about future financial and operating results; (ii) statements of strategic objectives, business prospects, future financial condition, budgets, projected levels of production, projected costs and projected levels of revenues and profits of the Company or its management or board of directors; (iii) statements of future economic performance; and (iv) statements of assumptions underlying such statements.

Forward-looking statements are not guarantees of future performance and involve certain risks, uncertainties and assumptions which are difficult to predict and outside of the control of the management of the Company. Therefore, actual outcomes and results may differ materially from what is expressed or forecasted in such forward-looking statements. We have based these assumptions on information currently available to us, if any one or more of these assumptions turn out to be incorrect, actual market results may differ from those predicted. While we do not know what impact any such differences may have on our business, if there are such differences, our future results of operations and financial condition, and the market price of the notes, could be materially adversely affected. You should not place undue reliance on these forward-looking statements. All subsequent written and oral forward-looking statements concerning the proposed transaction or other matters and attributable to the Company or any person acting on its behalf are expressly qualified in their entirety by the cautionary statements referenced above. Forward-looking statements speak only as of the date on which such statements are made. The Company expressly disclaims any obligation or undertaking to disseminate any updates or revisions to any forward-looking statement to reflect events or circumstances after the date on which such statement is made, or to reflect the occurrence of unanticipated events.

The presentation does not constitute or form part of, and should not be construed as, an offer to sell or issue, or the solicitation of an offer to purchase, subscribe to or acquire the Company or the Company's securities, or an inducement to enter into investment activity in any jurisdiction in which such offer, solicitation, inducement or sale would be unlawful prior to registration, exemption from registration or qualification under the securities laws of such jurisdiction. No part of this presentation, nor the fact of its distribution, should form the basis of, or be relied on in connection with, any contract or commitment or investment decision whatsoever. This presentation is not for publication, release or distribution in any jurisdiction where to do so would constitute a violation of the relevant laws of such jurisdiction nor should it be taken or transmitted into such jurisdiction.

Presenters





James Cornell Group CEO

- Co-founder and CEO of Lowell since 2004
- Longest serving CEO in the industry
- Previous roles: Head of Risk at Caudwell Group;
 Commercial Director of the B2B Division at Equifax Plc

i......



Colin Storrar Group CFO

- Joined Lowell in early 2013
- 15 years of Financial Services senior management
- Previous roles: CFO at HSBC
 First Direct; Head of HSBC
 Contact Centres; Financial
 Controller at GE Capital Bank

Housekeeping



- This presentation captures the Q2 2016 trading results of Garfunkelux Holdco 2 S.A. ("GH2") the results are unaudited, based on our management accounts and where appropriate, prepared in accordance with IFRS.
- The year-on-year comparisons captured in this presentation are not directly comparable given that the ultimate parent company in the Group, Garfunkelux Holdco 2 S.A. was only in existence for one month as at 30th June 2015. Thus, the comparisons stated (being either the three months to June 2016 versus the three months to June 2015 or the position as at June 2016 versus the position as at June 2015) are based on:
 - 1) The trading results of Garfunkelux Holdco 2 S.A. for the three months to June 2016 or as at June 2016
 - 2) The combined trading results of Metis Bidco Limited ("Lowell") and GFKL Financial Services GmbH ("GFKL") for the three months to June 2015 or as at June 2015.
- We have elected to show such year-on-year comparisons as they still provide a reasonable proxy as to the development in the Group's trading year-on-year given that only Group funding and some limited operational costs sit in entities above Metis Bidco Limited and GFKL Financial Services GmbH.



I. H1 Review

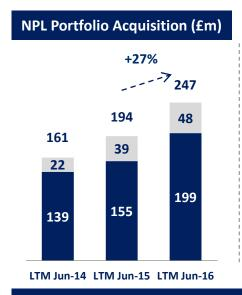
II. Q2 Highlights

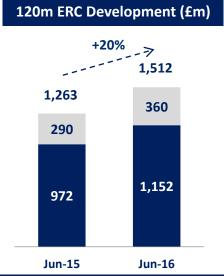
III. 2016 Outlook

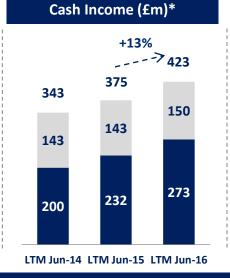
H1 Review

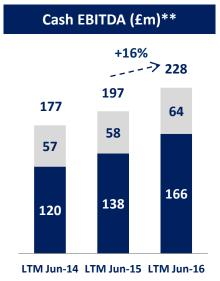
Lowell. Forderungsmanagement

The Year To Date In Numbers And Highlights









H1 Highlights

Integration progressing well with GFKL Lowell increasingly operating as 'one company'

NPL purchase and commitment success evident within a disciplined pricing framework

Record quantum of forward flow commitments secured; over £320m of signed purchase commitments over next 5 years gives unprecedented visibility and certainty of purchases and earnings

Acquisition of Inkasso Services successfully executed – diversifies GFKL Lowell geographical footprint and fulfils ambition of market leadership in all participating geographies

3PC placement success evident in both UK and Germany with new clients in the UK on boarded and German assets under management of around £8bn

3PC continues to account for c.20% of Group Revenue representing capital-light product diversification from Debt Purchase

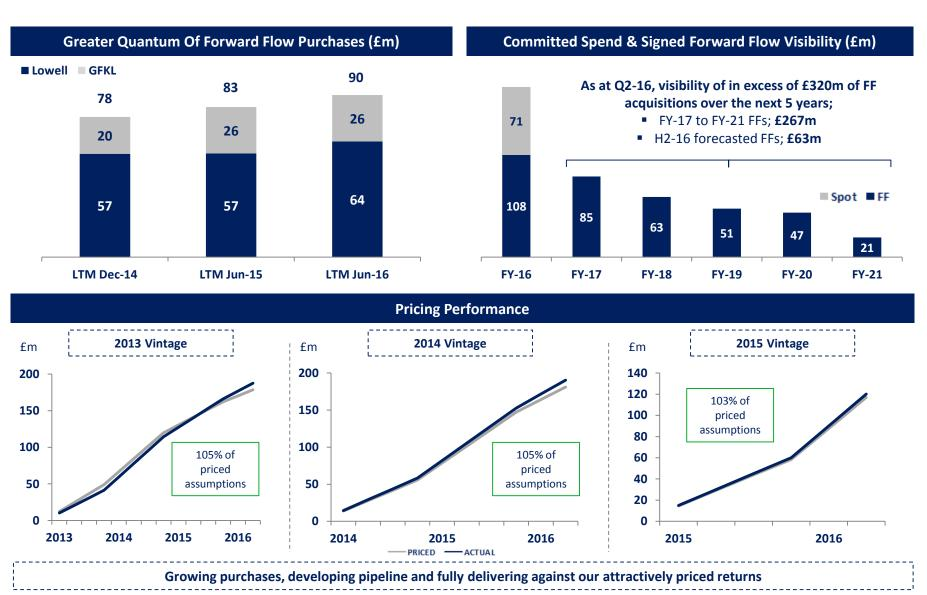
^{*} Cash Income is defined as cash collections from owned assets plus cash commissions received from assets serviced.

^{**} LTM Jun-14 & LTM Jun-15 Cash EBITDA is defined as both Lowell's and GFKL's Adjusted EBITDA, each as defined in the Offering Memorandum dated 14 October 2015. LTM Jun-16 Cash EBITDA is defined as Garfunkelux Holdco 2 S.A.'s operating profit excluding exceptional items, depreciation and amortization, and adjusted for acquired debt portfolio write ups and amortization amounts as reflected in the unaudited consolidated statement of financial position for Garfunkelux Holdco 2 S.A.

H1 Review



The Importance of Forward Flow To Purchase Visibility; The Comfort of Accurate Pricing



H1 Review

The World Post Brexit



	Perceived Market Risk	Group Strengths & Mitigants			
Macro Economy Diminishing ability for customers to pay?	Brexit may lead to a down-turn in the UK economy	Payment plans represent only a proportion of disposable income creating a natural cushion Track record though the 2008-10 crisis demonstrates our ability to perform well in difficult periods NB: Any UK downturn could be a stimulus to both purchase and 3PC flows			
FX risk Adverse currency movements?	Brexit may give rise to currency market volatility	 The Group has a natural hedge as we have bonds in both EUR and GBP and our RCF is available to draw in either EUR and GBP amounts The Group has EUR assets of €778m and EUR liabilities of €837m (as at Jun-16) 			
Regulatory Tightening compliance and new focus areas?	Brexit may drive a material change in the regulatory landscape	The Group is regulated by mature regulators across both markets The FCA adopts a principles based approach to regulation – these principles are unlikely to change with Brexit			
Market Access Introduction of protectionism?	Brexit could stifle access to European markets	GFKL Lowell does not trade cross borders; it is neither an importer nor an exporter of goods or services within the EU			



I. H1 Review

II. Q2 Highlights

III. 2016 Outlook

Q2 Highlights



Positive Start To 2016 Continuing Into The Second Quarter

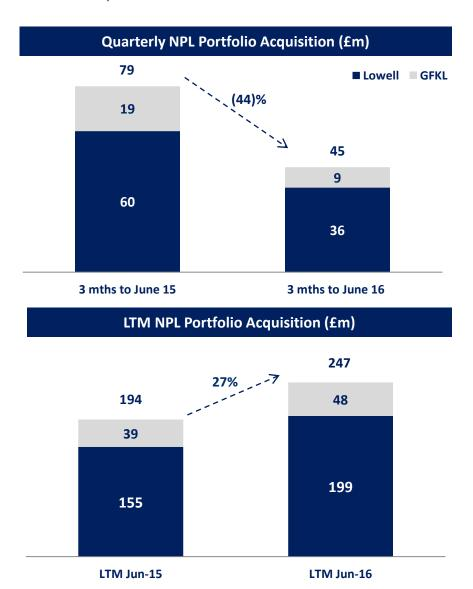
- Non-Performing Loan ("NPL") portfolio acquisitions of £247m in the last 12 months to Jun-16, up 27% versus the last 12 months to Jun-15
- 120 month gross ERC of £1.5bn, an increase of 20% from Jun-15 (up £249m) and 11% higher versus Q4-15
- Group Cash EBITDA* of £60m for the three months to Jun-16 an increase of 19% versus Q2-15
- In excess of £175m of portfolio acquisitions already closed and contractually committed for 2016
- NPL acquisition forward visibility beyond 2016 substantially increased following closure of a number of significant new forward flow deals in Q2-16

^{*} Cash EBITDA as quoted is defined as Garfunkelux Holdco 2 S.A.'s operating profit excluding exceptional items, depreciation and amortization, and adjusted for acquired debt portfolio write ups and amortization amounts as reflected in the unaudited consolidated statement of financial position for Garfunkelux Holdco 2 S.A.

Q2 Highlights – NPL Portfolio Acquisitions



LTM Acquisitions Of £0.25bn



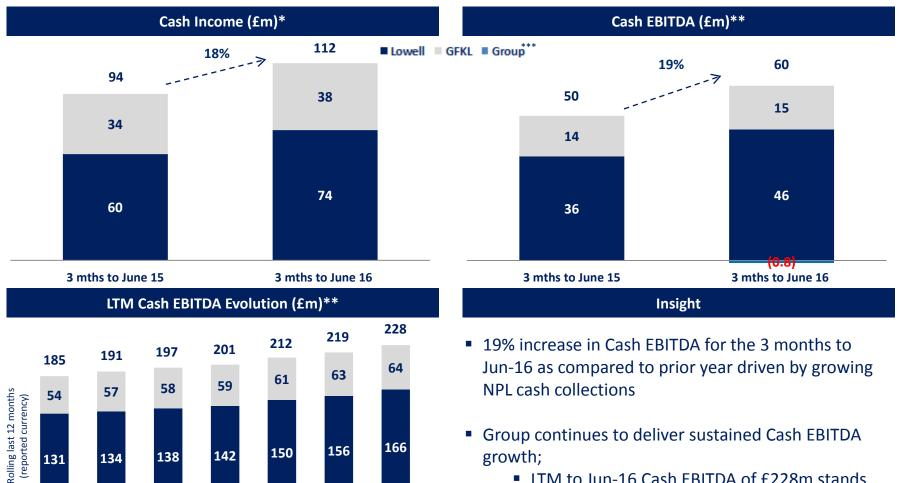
Insight

- On a LTM basis, NPL acquisitions up 27%
- On a quarter to quarter basis, NPL acquisitions down 44% year-on-year to £45m in Q2-16
 - Q2 prior year saw material spend in nonrecurring spot deals – c.£24m of strategic spot deals secured with one client in the UK, together with a value enhancing opportunity to 'flip' a 3PC relationship to DP in Germany
 - Demonstrates the frailty of quarter-onquarter purchases comparisons
- NPL acquisitions underpinned by continued diversification with no reliance on one single sector – Financial Services accounting for 61% of purchases, Retail 24% and Communications 10%

Q2 Highlights – Income Metrics

Sustained EBITDA Growth





- Group continues to deliver sustained Cash EBITDA growth:
 - LTM to Jun-16 Cash EBITDA of £228m stands £32m (16%) higher versus the LTM to Jun-15

166

Jun-16

156

Mar-16

150

Dec-15

142

Sep-15

138

Jun-15

134

Mar-15

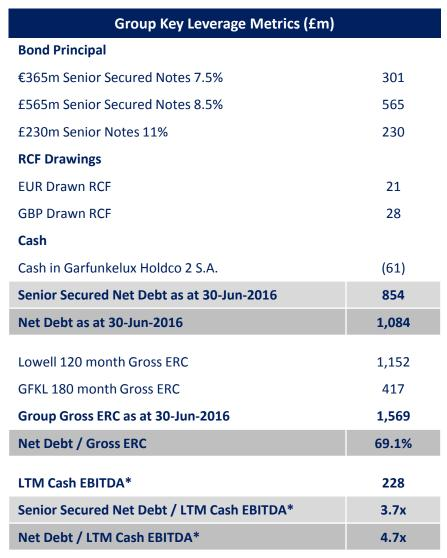
131

Dec-14

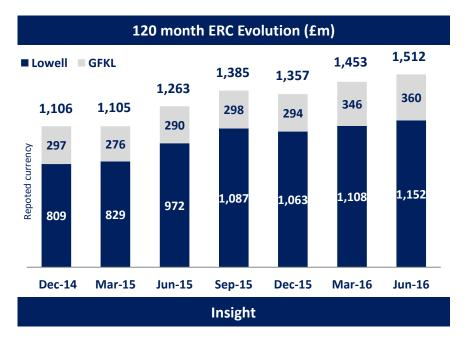
^{*} Cash Income is defined as cash collections from owned assets plus cash commissions received from assets serviced. ** Cash EBITDA for the three months to Jun-15 and on a last 12 months basis to Dec-15 is defined as both Lowell's and GFKL's Adjusted EBITDA, each as defined in the Offering Memorandum dated 14 October 2015. Cash EBITDA for the three months to Jun-16 and on a last 12 months basis post Dec-15 is defined as Garfunkelux Holdco 2 S.A.'s operating profit excluding exceptional items, depreciation and amortization, and adjusted for acquired debt portfolio write ups and amortization amounts as reflected in the unaudited consolidated statement of financial position for Garfunkelux Holdco 2 S.A. *** Group represents Head Office costs not recharged to either GFKL or Lowell

Q2 Highlights – Net Debt

Stable Leverage, Significant ERC Growth







- 120 month ERC up 20% on prior year, now over £1.5bn at Jun-16 (11% growth on Dec-15)
- Group retains significant firepower to support future growth activities;
 - As at Jun-16, £163m of funding available (£61m Cash & £102m RCF)
- Leverage both stable and manageable

^{*} Cash EBITDA is defined as Garfunkelux Holdco 2 S.A.'s operating profit excluding exceptional items, depreciation and amortization, and adjusted for acquired debt portfolio write ups and amortization amounts as reflected in the unaudited consolidated statement of financial position for Garfunkelux Holdco 2 S.A.



I. Q2 Highlights

II. H1 In Review

III. 2016 Outlook

2016 Outlook



- Integration of Lowell, GFKL and Inkasso Services continues to make good progress
- Focus on value creation remains paramount;
 - Sharing best practice to increase our competitiveness
 - Building a strong platform for future Pan-European expansion
 - Maintaining a disciplined approach to pricing and investment
- Clear structural drivers for market growth exist in both Germany and the UK;
 - Consumer credit continues to grow in both markets
 - Signs that the banks are likely to increase volume of NPL sales
- Continuing to extend our value proposition to our clients by developing our one stop shop offering in all countries we operate within
- Overall outlook remains positive, with on-going opportunities to deploy capital in accretive investments



Appendix

Group Operating Profit

OWEIL. Forderungsmanagement

Year-On-Year Comparative

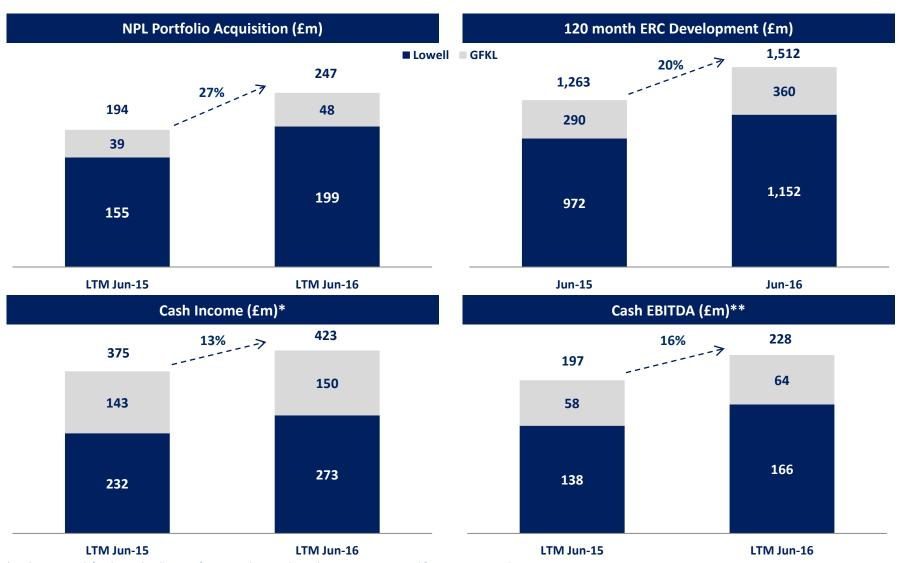
Continuing operations, £m	Lowell + GFKL 3 months to 30 June 2015*	Garfunkelux Holdco 2 S.A. 3 months to 30 June 2016*	Variance	V%
Revenue				
Income from portfolio investments	41	47	6	16%
Portfolio write up	15	27	12	76%
Portfolio fair value release	(1)	(1)	0	8%
Service income	34	36	3	8%
Other revenue	1	1	0	20%
Total revenue	90	110	21	23%
Other income	1	1	0	7%
Operating expenses				
Collection activity costs	(37)	(43)	(5)	(15)%
Other expenses	(28)	(38)	(11)	(40)%
Total operating expenses	(65)	(81)	(16)	(25)%
Operating profit	26	31	5	17%

^{*} Garfunkelux Holdco 2 S.A. Q2-16 Operating profit versus Lowell & GFKL Q2-15 pro-forma Operating profit

LTM Highlights

Lowell. GFKL Forderungsmanagement

Strong YoY Growth Continues Across All Metrics



^{*} Cash Income is defined as cash collections from owned assets plus cash commissions received from assets serviced.

^{**} Cash EBITDA is defined as both Lowell's and GFKL's Adjusted EBITDA, each as defined in the Offering Memorandum dated 14 October 2015.

Balance Sheet Highlights

Lowell. Forderungsmanagement

ERC By Year Of Purchase

£m / Month	0-12	13-24	25-36	37-48	49-60	61-72	73-84	85-96	97-108	109-120	121-180	0-120	0-180
2003	0.1	0.1	0.1	0.0	0.0	0.0	0.0	0.0	0.0	0.0	0.0	0.3	0.3
2004	1.1	1.1	1.0	0.9	0.9	0.8	0.8	0.7	0.7	0.7	2.9	8.7	11.6
2005	0.9	0.8	0.6	0.5	0.4	0.4	0.4	0.3	0.3	0.3	0.9	4.9	5.8
2006	3.1	2.8	2.4	2.1	1.8	1.7	1.5	1.4	1.3	1.2	4.8	19.2	24.0
2007	11.1	10.5	9.2	8.2	7.3	6.6	6.0	5.4	5.0	4.5	17.5	73.8	91.3
2008	4.3	3.5	2.7	2.2	1.8	1.6	1.4	1.3	1.2	1.0	3.5	21.1	24.7
2009	18.5	16.5	13.9	11.8	10.2	9.0	7.9	7.0	6.2	5.5	19.6	106.5	126.1
2010	10.0	8.2	6.5	5.1	4.2	3.6	3.1	2.6	2.3	2.0	6.7	47.5	54.1
2011	14.6	11.5	9.0	7.1	5.9	5.1	4.5	3.9	3.4	3.0	10.6	68.0	78.6
2012	26.6	21.1	16.6	13.2	11.0	9.6	8.5	7.5	6.7	5.9	20.8	126.7	147.4
2013	36.5	29.4	23.6	18.9	15.8	13.7	12.0	10.5	9.2	8.0	27.8	177.7	205.4
2014	60.3	45.6	35.3	27.7	22.8	19.6	16.9	14.7	12.8	11.1	38.1	266.9	305.0
2015	96.0	68.3	51.9	41.3	34.1	29.2	25.2	21.7	18.8	16.0	54.0	402.5	456.5
2016	42.6	30.4	23.3	19.2	16.1	13.9	12.3	11.0	9.9	9.0	32.5	187.7	220.2
Total	325.8	249.6	196.2	158.3	132.5	114.8	100.4	88.2	77.7	68.2	239.6	1,511.6	1,751.2
% cum.	21.6%	38.1%	51.0%	61.5%	70.3%	77.9%	84.5%	90.4%	95.5%	100.0%	-	100%	-

Garfunkelux Holdco 2 S.A.



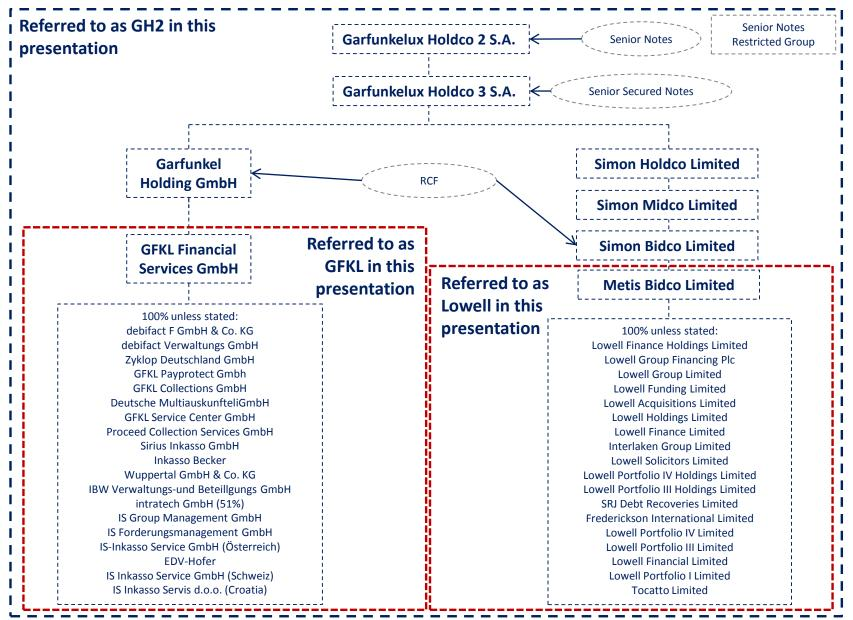
Reconciling The Q2 Interim Numbers To This Presentation

	£m
Garfunkelux Holdco 2 S.A. Cash EBITDA for the 3 months to Jun-16	60
Reconciliation adjustments to derive Operating Profit;	
Conversion from Cash Income to L&R Revenue	(23)
Add Depreciation & Amortization	(3)
Add-back Exceptionals	(1)
Other Non-cash items	(2)
Garfunkelux Holdco 2 S.A. Operating profit for the 3 months to Jun-16	31
Interest income	1
Finance costs	(32)
Foreign exchange (see note 2 of the interim financial statements)	15
Garfunkelux Holdco 2 S.A. Profit before tax for the 3 months to Jun-16	15
Tax	(2)
Garfunkelux Holdco 2 S.A. Profit for the 3 months to Jun-16	13

Disclosure Note: There exists no material differences if we were to consolidate the accounts at the Garfunkelux Holdco 3 S.A. level versus the consolidated accounts of Garfunkelux Holdco 2 S.A.

Group Structure





Borrowing



Revolving Credit facility (RCF)

Currency	Committed Amount	Security	Maturity	Interest	Margin	Participants
EUR m	200	Super Senior Secured	31-Dec-21	LIBOR / EURIBOR	3.50%	Citibank, Credit Suisse, Goldman Sachs, ING Bank, JPMorgan, NIBC, HSBC

Bonds

Currency	Issue	Security	Maturity	Coupon	Issuer
EUR m	365	Senior Secured Notes	01-Aug-22	7.50%	GH3
GBP m	565	Senior Secured Notes	01-Nov-22	8.50%	GH3
GBP m	230	Senior Notes	01-Nov-23	11.00%	GH2

Definitions & Abbreviations



Definitions:

Acquisitions – Purchases of Non-Performing Loans ("NPLs")

Cash EBITDA – Garfunkelux Holdco 2 S.A. – Defined as operating profit excluding exceptional items, depreciation and amortization, and adjusted for acquired debt portfolio write ups and amortization amounts as reflected in the unaudited consolidated statement of financial position for Garfunkelux Holdco 2 S.A.

Cash EBITDA – GFKL – Defined as normalised EBITDA plus portfolio amortization plus NPL revaluations (each as defined in the Offering Memorandum dated 14 October 2015)

Cash EBITDA – Lowell – Defined as operating profit, plus depreciation and amortization, FV movement in NPLs, exceptional items/income and portfolio amortization (each as defined in the Offering Memorandum dated 14 October 2015)

Cash Income – Cash collections from owned assets plus cash commissions received from assets serviced

ERC – Estimated Remaining Collections over 84, 120 or 180 months

Senior Secured Net Debt – Senior Secured Notes Bond principal plus RCF drawn amounts less Cash

Net Debt – Senior Secured Notes Bond principal plus Senior Notes Bond principal plus RCF drawn amounts less Cash

Abbreviations:

3PC – Third Party Collections
 EBITDA – Earnings before Interest, Tax, Depreciation and Amortisation
 FTE – Full-time equivalent employees
 LTM – Last Twelve Months

